Couplers

CCMY8500M2 series 4-inch A.P.I. coupler

CCMY8500M2 series four-inch A.P.I. coupler



The CCMY8500M2 Series 4-inch A.P.I. Coupler has been designed to comply with all the operational and test requirements of the A.P.I. Standard Specification (A.P.I. 1584) for Four-inch Hydrant system components and arrangements.

Key Features

- Rugged construction and robust design for long life
- Low weight
- Low pressure drop
- Adjustable smooth opening and closing characteristics
- High stability





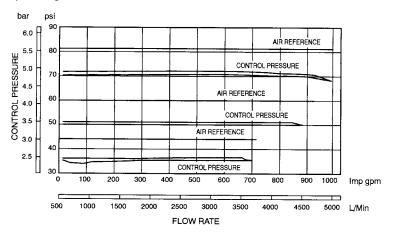
Couplers

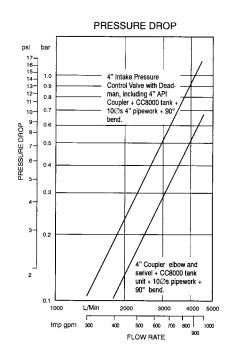
CCMY8500M2 series 4-inch A.P.I. coupler

Operation

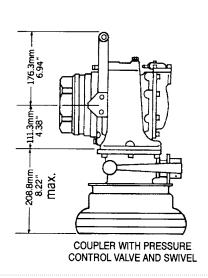
The CCMY8500M2 Series 4-inch A.P.I. Coupler has been designed to comply with all the operational and test requirements of the A.P.I. Standard Specification (A.P.I. 1584) for 4-inch Hydrant system components and arrangements.

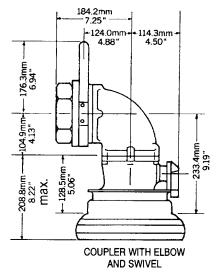
Operating Pressure Control

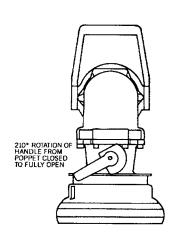




Dimensions









Couplers

CCMY8500M2 series 4-inch A.P.I. coupler

General Information

COUPLER

POLYURETHANE BUMPER Resists abrasion.

LOCKING AND Positive connection between Pit Valve and Coupler by means of INTERLOCKING 10 catches. The poppet valve is prevented from opening when the

Coupler is disconnected. The Coupler cannot be disconnected

when the poppet valve is open.

EASY SERVICING

The Coupler may be completely dismantled and serviced from the

A.P.I. end thus avoiding the need for removal from the pressure controller. The nose seal may be renewed while the unit is under

system pressure.

ALTERNATIVE OPERATING

HANDLES

A choice of short or wrap-round handle.

ASSOCIATED EQUIPMENT Pressure control valve with deadman or 90 deg. elbow.

Construction throughout is mainly of high strength aluminium alloy and stainless steel. All wetted parts are of anodised aluminium and stainless steel incorporating fuel resistant seals. All other

components are protected against corrosion.

SMOOTH OPENING AND

CLOSING

Approximately ten seconds to 'full flow'. Approximately five seconds

to 'no flow'. Precise ramped closure prevents vacuum within

coupler hose.

PRESSURE CONTROL + 2 psi

LOW BIAS Typically 10-12 psi

LOW HYSTERESIS For details, see graphs.

Rapid response to surge pressures.

FAIL / SAFE Valve will close even if controlling diaphragm ruptures.





Couplers

CCMY8500M2 series 4-inch A.P.I. coupler

Specification

WEIGHT, PRESSURE DROP, PRESSURE RATING		COUPLER	COUPLER, Pressure Control Valve with Deadman & Swivel	COUPLER Elbow & Swivel
WEIGHT		5.7 Kg 12.5 lbs	13 Kg 28lb	9.1 Kg 20 lb
PRESSURE DROP		-	less than 1.16 bar at 4500 l/min less than 17 psi at 1000 lmp gpm (1200 US gpm)	less than 0.65 bar at 4500 l/min less than 9.5 psi at1000 lmp gpm (1200 US gpm)
PRESSURE RATING	MAX. WORKING	-	15 bar 225 psi	15 bar 225 psi
	TEST PRESSURE	-	23 bar 338 psi	23 bar 338 psi
	PROOF PRESSURE COUPLED	-	76 bar 1100 psi	68 bar 1000 psi

Ordering Information

CONFIGURATIONS	CODE NO.	
COUPLER with short handle COUPLER with wrap-around handle with Pressure Control Valve / Deadman with Elbow with Trolley	CCMY8500M2 CCMY8501M2 add suffix R2 add suffix E add suffix T	
Thread forms Selectivity 1-6	add suffix B for BSP or N for NPT add suffix S1-S6	

Example: CCMY8501M2R2BS1 (coupler with wrap round handle, pressure control with deadman, BSP thread and selective position 1.)

The Meggitt fluid management equipment is developed as a private venture and the policy of the company is one of continuing improvement; therefore the right to change prices, specification and equipment at any time without notice is reserved.

Meggitt Control Systems

Contact

Meggitt North Hollywood

12838 Saticoy Street North Hollywood California 91605-3505 USA

Tel: (818) 765-8160 Fax: (818) 759-2194

www.meggitt.com

